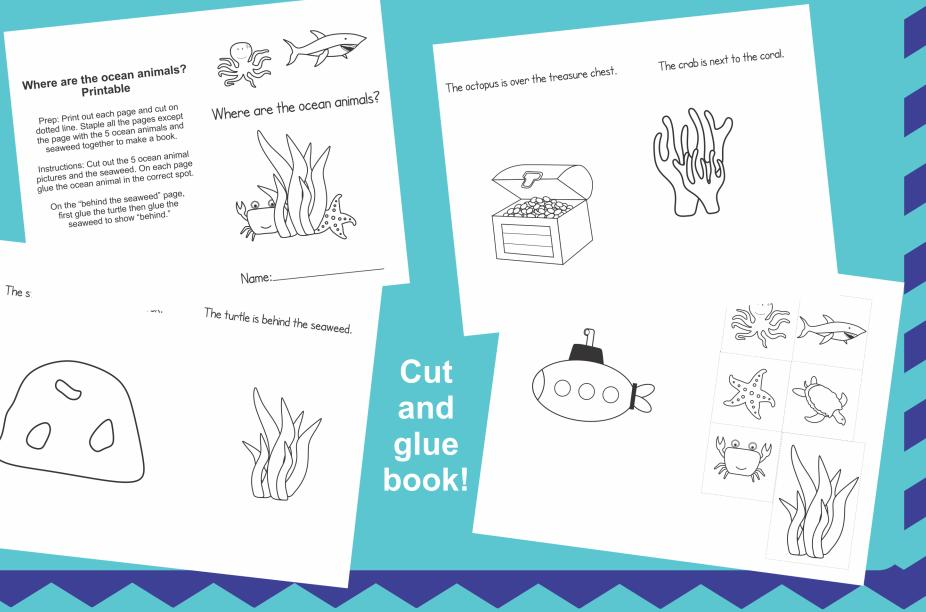
# OCEAN ANIMALS SPATIAL CONCEPTS FREEBIE



Thanks for downloading my product! All activities and artwork © Communication Window

Many hours went into making this product, so please do not share, resell, or copy this document. For individual use only.

I hope you and your students enjoy these activities!

Feel free to email me with any questions, suggestions, or ideas for new projects! commwindow@gmail.com

Visit my blog for more activities, information and resources! www.thecommunicationwindow.com

Please visit my Teachers Pay Teacher store for more great products!

I http://www.teacherspayteachers.com/Store/Communication-Window I

### Click on a picture below to see more Communication Window Products!



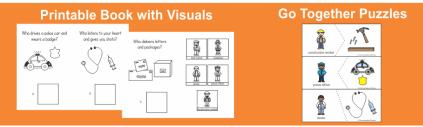
#### WHERE QUESTIONS - PRESCHOOL/AUTISM ANIMALS

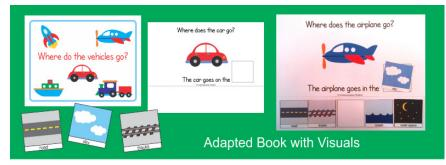




Adapted Book with Visuals

#### "WHO" QUESTIONS - PRESCHOOL/AUTISM COMMUNITY HELPERS





#### WHERE QUESTIONS - PRESCHOOL/AUTISM VEHICLES








Created by Communication Window


# Where are the ocean animals? Printable

Prep: Print out each page and cut on dotted line. Staple all the pages except the page with the 5 ocean animals and seaweed together to make a book.


Instructions: Cut out the 5 ocean animal pictures and the seaweed. On each page glue the ocean animal in the correct spot.

On the "behind the seaweed" page, first glue the turtle then glue the seaweed to show "behind."





### Where are the ocean animals?



Name:

©Communication Window

The octopus is over the treasure chest.

The crab is next to the coral.






©Communication Window

The starfish is in front of the rock.



The turtle is behind the seaweed.



The shark is under the submarine.

