Shape Solar System





Focus Skills

Geometry

• Identify common 2-dimensional shapes such as squares, rectangles, triangles, heart, star, circle, semi-circle, oval, diamond

Fine Motor Skills

- Coordinating the use of arms, hands, and fingers together to manipulate objects with increasing accuracy
- Engage in activities that require hand-eye coordination



Directions


STEP #1 Print and cut out the Shape Solar System Template.


STEP #2 Match and glue each shape to the correct spot on the solar system page.

TEACHER TIP

As your Lil' glues each piece, encourage them to name the shapes. If they're not naming them themselves, that's totally fine; go ahead and add commentary for them. They are still learning, even though you were the one naming the shapes. When they're ready, they will start naming the shapes on their own.

CLICK HERE TO WATCH VIDEO ON YOUTUBE





This publication was created by and is copyrighted 2018 Sandbox Academy. All rights reserved. This product is bound by copyright laws. Redistributing, editing, selling, or posting this item or any part thereof) is strictly prohibited. This also includes distributing this product on the Internet, which is strictly prohibited. Violations are sub ect to the penalties of the Digital Millennium Copyright Act.


This subscription is intended to be used by one family or classroom.

Please contact us with any questions at SandboxAcademy@Sandboxacademy.com



Our lessons and templates are designed using clip arts and fonts from the following artists.











Revi Devi PrettyGrafik

